

Voltage Measurement Module

Q.raxx slimline RS is Q.series' highest density 19" 1U rackmount DAQ system - the ideal solution for boom box installations or applications that require maximum channel density and custom sensor terminations. Q.raxx slimline RS DAQ systems utilize an external high-performance controller for communication, control, and data logging purposes. Multiple systems can be synchronized to each other allowing for efficient DAQ distribution with low jitter and gradual expansion up to thousands of channels. In addition to available variations, the Q.raxx slimline RS is fully customizable to your specific measurement needs.

- RS485 fieldbus interface up to 24 Mbps
- Rack standard, 1 hight unit (1 HU)

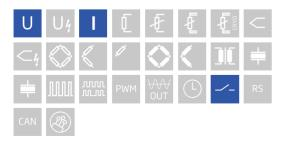
Key Features


 16 Analog input channels differential voltage, current (with shunt resistor)

Power supply 10 up to 30 VDC

Connectable to any Controller, e.g. Q.gate or Q.pac

- 2 Digital inputs and outputs status, trigger, tare, alarm, command
- High-accuracy digitization
 24-bit ADC, 10 kHz sample rate per channel
- Signal conditioning linearization, filtering, average, scaling, min/max, RMS, arithmetic, alarm
- 3-Way galvanic isolation
 500 VDC channel to channel, channel to power supply, and channel to bus

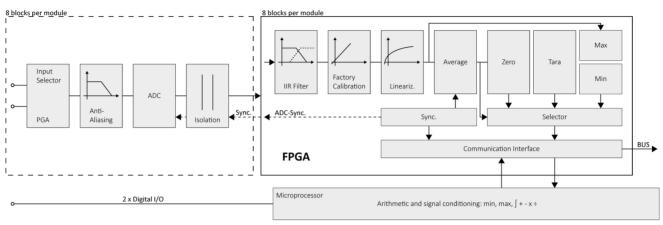






Voltage Measurement Module

Block diagram



Technical Data

Analog Input Slimline

16
0.01 % typical
0.025 % in controlled environment ¹
0.05 % in industrial area ²
0.01 % typical full-scale
0.003 % typical (within 24 hrs)
500 VDC channels, to power supply, channel to bus ³

¹ according to EN 61326 2006: appendix B

2 according to EN 61326 2006: appendix A

³ noise pulses up to 1000 VDC, continuous up to 250 VDC

Voltage Measurement

Input range	±10 VDC	
Margin of error	±2 mV	
Resolution	1.5 μV	
Long-term stability	<50 µV / 24 hrs	< 200 µV / 8000 hrs
Temperature drift	<200 µV / 10 K Offset drift	<100 ppm / 10 K Gain drift
Signal-to-noise ratio	>100 dB at 100 Hz	>120 dB at 1 Hz
Input impedance	> 1 MQ	
Overvoltage protection	± 200 V	

Measurement Mode Current (Only with Q.series Terminal SR [791989])

Input range	±25 mA
Margin of error	±22 μΑ
Resolution	15 nA
Long-term stability	< 500 nA / 24 hrs
Temperature drift	<150 ppm / 10 K
Input impedance	100 Ω



Voltage Measurement Module

Digital I/Os

4 (2 digital inputs and 2 digital outputs)
status, tare, reset
30 VDC max.
<2 VDC (Low) >10 VDC (High)
status, alarm
10 to 30 VDC (external supply required)
open drain p-channel MOSFET
30 VDC / 100 mA (ohmic load)

Analog to Digital Conversion

Resolution	24-bit
Sample rate	10 kHz per channel
Modulation method	sigma-delta
Anti-aliasing filter	2 kHz, 3rd order
Digital filters	Infinite Impulse Response (IIR), low-pass, high-pass, band-pass, band-stop, Butterworth or Bessel (2nd, 4th, 6th or 8th order), frequency range 0.1 Hz to 1 kHz
Averaging	configurable or automatic according to the user-defined data rate

Communication Interface

Protocols	proprietary Localbus (115200 bps to 24 Mbps, latency <100 ns) ASCII (19200 bps to 115200 bps) Modbus RTU Profibus-DP (19200 bps to 12 Mbps) (special Firmware required)
Data format	8E1
Electrical standard	ANSI/TIA/EIA-485-A, 2-wire

Input Power

Input voltage	10 to 30 VDC, overvoltage and overcurrent protection
Power consumption	2 W (approx.)
Input voltage influence	<0.001 % / V

Environmental Specifications

Electromagnetic compatibility (EMC)	according to IEC 61000-4 and EN 55011
Operating temperature	-20°C to +60°C
Storage temperature	-40°C to +85°C
Relative humidity	5 - 95 % at 50°C (non-condensing)

Remarks

Validity of all listed specifications are subject to a warm-up period of at least 45 minutes

Specifications subject to change without notice



Voltage Measurement Module

Mechanical information

Туре	19" Standard, 1 Unit
Measurements (W x H x D)	444 x 44 x 260 mm
Weight	approx. 2000 g

Ordering Information

Article number 868388

Gantner Instruments

Austria | Germany | France | Sweden | India | USA | China | Singapore Montafonerstraße 4 · A · 6780 Schruns · T + 43 55 56 · 77 463 · 0 office@gantner-instruments.com www.gantner-instruments.com