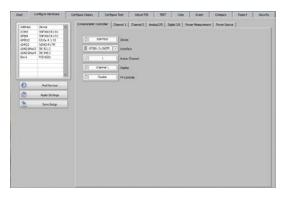
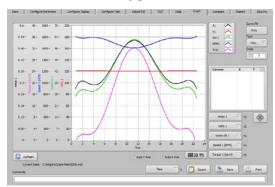
M-TEST 7 Motor Testing Software

NEW FEATURES WITH M-TEST 7

- New Graphical User Interface has user friendly tabbed pages for quick navigation.
- Optional Analog and Digital I/O provides more device flexibility.
- DSP7000 Programmable Controller Support.
- Supports the optional Analog and Digital I/O Modules on the DSP7000 Programmable Controller.
- Compare function allows overlay of data from five separate tests on the same graph.
- Expanded power analyzer and power supply selections.
- Cursor tools can obtain the X and Y coordinates of any point on a curve and magnify any section of the graph.
- Additional test choices (coast and overload to trip).
- Programmable analog and digital outputs per step in curve and pass/fail tests.
- Export graph images to clipboard or file.
- Two page report generates a five-axis graph on second page.



M-TEST 7 Hardware Configuration



M-TEST 7 Graphical Data Output

DESCRIPTION

Magtrol's new M-TEST 7 is a state-of-the-art motor testing program for PC (Windows® XP SP3/7/8) based data acquisition. Used with a Magtrol Programmable Dynamometer Controller, M-TEST 7 works with any Magtrol Dynamometer or In-Line Torque Transducer to help determine the performance characteristics of a motor under test. Up to 63 parameters are calculated and displayed utilizing M-TEST 7's feature-rich testing and graphing capabilities.

An integral component of any Magtrol Motor Test System, M-TEST 7 performs ramp, curve, manual, pass/fail, coast and overload to trip tests in a manner best suited to the overall efficiency of the test rig. Written in LabVIEWTM, M-TEST 7 has the flexibility to test a variety of motors in a multitude of configurations. The data generated from this user-friendly program can be stored, displayed and printed in tabular or graphical formats, and is easily imported into a spreadsheet.

Magtrol can also make custom modifications to the software to meet additional motor testing requirements.

ANALOG INPUT MEASUREMENT

Up to 128 thermocouples or analog sensors can be read and monitored during a motor test. Heat rise curves on the bearings, windings and housing of a motor can be performed and air flow/exhaust efficiencies can be measured with an air tool or internal combustion engine. M-TEST 7, with its complete dynamometer control, even allows for analog measurement while performing load simulation for duty cycle and life testing.

APPLICATIONS

M-TEST 7—besides being well-suited for simulating loads, cycling the unit under test and motor ramping—is also ideal for production line and inspection applications, due to its pass/fail test function. Another time-saving feature, that engineering labs will benefit from, is the ability to duplicate tests and run them automatically. This versatile program is extremely valuable to anyone involved in motor testing.



STANDARD FEATURES

Multiple Testing Options:

Select from average ramp down/up or ramp Ramp:

down with inertia correction factor. Also allows extrapolation of free-run and lockedrotor data, plus interpolation of specific

speed or torque data points.

Curve: Test speed, torque, amps, watts input, watts

output and open loop parameters. Capable of adjusting sampling rate and using step or ramp

from one load point to the next.

Controls test from front panel of the Manual:

> Dynamometer Controller or screen control while computer acquires data. Allows

adjustment of sampling rate.

Pass/Fail: Checks amps, input watts (with optional

Power Analyzer), speed, torque and output

watts against user-defined values.

Counts degrees of revolution after motor Coast:

power is removed.

Overload

to Trip: Loads and monitors temperature until the

motors thermal cutout trips.

Displays 63 Tested and Calculated Parameters:

SYSTEM CONFIGURATION

A Magtrol Dynamometer provides motor loading with a Magtrol

Programmable Dynamometer Controller acting as the interface

between the PC running M-TEST 7 and the dynamometer.

If motor electrical parameters are to be measured or used to determine load points, a Magtrol Power Analyzer is also required.

Torque, speed and auxiliary input are displayed from the DSP6000/6001/7000 Controller; amps, volts and watts from an (optional) power analyzer. Calculated values including horsepower, efficiency, power factor, output watts and time can also be displayed. Optional analog and digital inputs can also be displayed.

M-TEST 7 is equipped to work in conjunction with any of the following Magtrol motor testing instruments:

Three-Phase Power Analyzer Data Acquisition:

and power factor).

Obtain data on each individual phase and/or the sum

Motor Shaft Direction Indicator: Indicates if the

IEEE-488, USB and RS-232 Interface or GPIB-

InstrumentsTM PCI-GPIB. RS-232 available with

DSP7000, DSP6001 and DSP6000 only. USB on

Dynamic PID Scaling: Provides consistent control loop

results throughout motor speed range during ramp test

Graphing Capabilities: Display up to 5 test curves in a

single graph; easy-to-read colored and labeled plots with

several graph formatting options; manual or auto scaling.

Curve Fitting: A curve fitting routine can be applied

to most motor test curves. Raw data and curve fit data

Customized Reports: Allows user to produce a one or

two-page motor test summary, which can include the

and current values; operator name; time and date of

motor's serial number; maximum torque, speed, power

test; motor direction; 32 data points; and an X-Y plot.

PID Adjustment Routines: Helps user adjust the

motor is turning clockwise or counterclockwise.

USB-HS: Computer interface with National

DSP7000 and Micro Dyne only.

system for ramp and step functions.

can also be displayed simultaneously.

(for DSP6001/7000 only).

used in the chosen parameters (amps, volts, input watts

Dynamometer Controller (DSP7000/6001/6000)

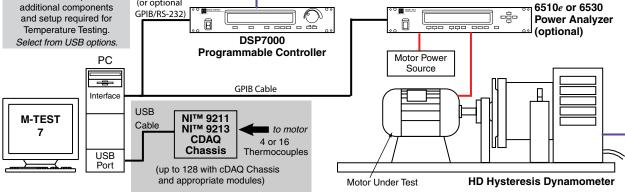
Save/Load Setup Function: Test procedure

standard Windows® file structure.

configurations may be stored and recalled using

- Micro Dyne
- Hysteresis, Eddy-Current or Powder Dynamometer (HD, HD5, WB, PB)
- In-Line Torque Transducer (TM, TF, TMB, TMHS)
- Power Analyzer (6530, 6510e, 6510, 6550, 5100, 5300,

Interfacing between the computer and electronic instrumentation is via the National InstrumentsTM PCI-GPIB card, RS-232 serial interface or GPIB-USB-HS (when using a DSP7000, DSP6000 or DSP6001) or USB (DSP7000, Micro Dyne). 5310, 5330) USB Cable Shaded area represents (or optional additional components GPIB/RS-232) and setup required for 0 000 Temperature Testing.



SYSTEM REQUIREMENTS

- Personal computer with Intel® Pentium® CoreTM2 Duo processor (or equivalent)
- Microsoft® Windows® XP SP3/7/8
- 2 GB of RAM
- 4 GB of available hard drive space
- VGA color monitor with minimum screen resolution of 1024 x 768
- National InstrumentsTM PCI-GPIB card, GPIB-USB-HS Interface (available from Magtrol)
- RS-232 serial interface can be used, instead of GPIB card, for interfacing with Magtrol DSP6000, DSP6001 or DSP7000 Controllers. In addition, a USB Interface can be used with the DSP7000 Controller.

ALTERNATIVE MOTOR TESTING SOFTWARE

In addition to M-TEST 7, Magtrol offers EM-TEST 2.0 specifically designed for endurance motor testing and DUAL-TEST 7 fully independent dual channel control software.

Description	Model/Part Number
EM-TEST2.0 Endurance Motor Testing Software	SW-EM-TEST2.0-WE
DUAL-TEST7 Dual Channel Motor Testing Software	SW-DUAL-TEST7-WE

SYSTEM OPTIONS AND ACCESSORIES

CATEGORY	DESCRIPTION	MODEL / PART #
TEMPERATURE TESTING HARDWARE	National Instruments™ 9211 4-Channel TC System	HW-TTEST-4
	National Instruments™ 9213 16-Channel TC System	HW-TTEST-16
	4-Channel TC Modules	73M231
	16-Channel TC Modules	73M233
	4-Slot cDAQ Chassis	73M224
	8-Slot cDAQ Chassis	73M229
CONTROLLERS	High Speed Programmable Dynamometer Controller	DSP6001/DSP7000
TESTING INSTRUMENTS	Hysteresis Dynamometers	HD series
	Eddy-Current Dynamometers	WB series
	Powder Brake Dynamometers	PB series
	In-Line Torque Transducers	TM/TMHS/TMB series
POWER	High Speed Single-Phase Power Analyzer	6510 <i>e</i>
ANALYZERS	High Speed Three-Phase Power Analyzer	6530
POWER SUPPLIES	Closed-Loop Speed Control and Power Supply	6100
	Power Supply for WB & PB Dynamometers series 2.7 and 43	DES 310/410
	Power Supply for WB & PB Dynamometer series 65, 115 and 15	DES 311/411
	Power Amplifier—required for all HD-825 Dynamometers	5241
MISC	Torque/Speed Conditioner	TSC 401
CARDS	GPIB Interface Card (PCI)	73M023
	Relay Actuator Card (for controlling motor power via M-TEST 7)	73M052
	USB-6525	73M218
CABLES	GPIB Cable, 1 meter	88M047
	GPIB Cable, 2 meters	88M048
	Torque Transducer Connector Cable	ER 113/01

For information on the most current software release available, refer to Magtrol's Web site at www.magtrol.com/motortest/mtest.html

Due to the continual development of our products, we reserve the right to modify specifications without forewarning.



MAGTROL INC

70 Gardenville Parkway Buffalo, New York 14224 USA Phone: +1 716 668 5555

Fax: +1 716 668 8705 E-mail: magtrol@magtrol.com

MAGTROL SA

Route de Montena 77 1728 Rossens/Fribourg, Switzerland Phone: +41 (0)26 407 3000

Fax: +41 (0)26 407 3001 E-mail: magtrol@magtrol.ch

Subsidiaries in:

Germany • France China • India

Worldwide Network of Sales Agents



www.maatrol.com