PT9301

Heavy Industrial • Position/Velocity Output

Linear Position/Velocity to 550 inches (1400 cm)
Aluminum or Stainless Steel Enclosure Options
VLS Option To Prevent Free-Release Damage
IP68 • NEMA 6 Protection • Hazardous Area Certification

GENERAL

Full Stroke Range Options (on	nis datasheet) 0-75 to 0-550 inches
Measuring Cable Options	stainless steel or thermoplastic
Enclosure Material power	er-painted aluminum or 303 stainless steel
Sensor, Position	plastic-hybrid precision potentiometer
Sensor, Velocity	DC tach generator
Maximum Retraction Accelera	on see ordering information
Maximum Velocity	see ordering information
Weight, Aluminum (Stainless S	eel) Enclosure 8 lbs. (16 lbs.) max.

POSITION

Output Signal	voltage divider (potentiometer)
Accuracy	$\pm0.10\%$ full stroke
Repeatability	$\pm0.02\%$ full stroke
Resolution	essentially infinite
Sensor, Position	plastic-hybrid precision potentiometer
Potentiometer Cycle Life	≥250,000
Input Resistance Options 500,	1K, 5K or 10K Ω (see ordering information)
Power Rating, Watts	2.0 at 70°F derated to 0 at 250°F
Recommended Maximum Input	Voltage 30V (AC/DC)
Output Signal Change Over Full	Stroke Range 94% ±4% of input voltage

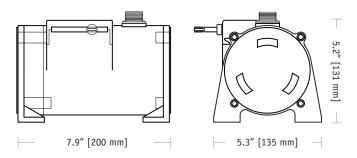
VELOCITY

Output Signal	DC tachometer output
Linearity	better than $\pm 0.10\%$ of output at any velocity
Repeatability	±0.10% of reading
Sensor	tach generator
Input Voltage	none required
Output Voltage @ 100 inche	s per minute 361 mV ±3%
Output Impedance	350 ohms ±10%
Output Ripple (for velocity	≥ 1.29 inches per second) ±3% rms

ENVIRONMENTAL

Enclosure	NEMA 4/4X/6, IP 67/68
Operating Temperature	-40° to 200°F (-40° to 90°C)
Vibration	un to 10 g to 2000 Hz maximum

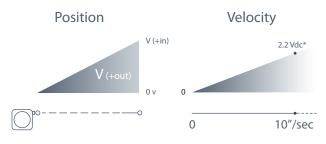




The PT9301 is a combination position and velocity transducer for demanding long-range applications requiring a linear position measurements in ranges up to 1700". A precision plastic-hybrid potentiometer provides accurate position feedback while a self-generating DC tachometer provides a velocity signal that is proportional to the speed of the traveling stainless-steel measuring cable.

As a member of Celesco's innovative family of NEMA-4 rated cable-extension transducers, the PT9301 offers numerous benefits. It installs in minutes, functions properly without perfectly parallel alignment, and when its cable is retracted, it measures only 6".

Output Signal:



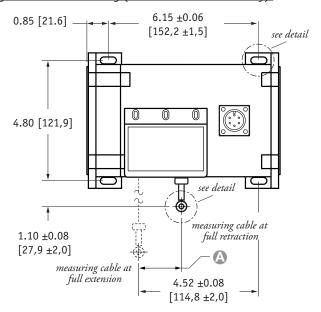
*velocity output rate = $361 \text{ mV} \pm 3\%$ @ 100 inches per min.

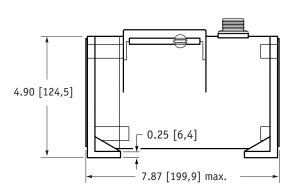
20630 Plummer Street • Chatsworth, CA 91311 tel: 800.423.5483 • +1.818.701.2750 • fax: +1.818.701.2799

measurement



Fig. 1 – Outline Drawing (18 oz. cable tension only)





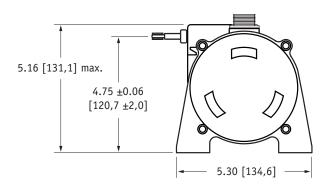
DIMENSIONS ARE IN INCHES [MM] tolerances are 0.03 IN. [0.5 MM] unless otherwise noted.

mounting hole detail eyelet detail Ø.191 [4,19]* 0.64 [16,3] Ø.375 [9,52]** - .165 [4,19]****** 0.27 [6,9]

⚠ DIMENSION (INCHES)

MEASURING CABLE

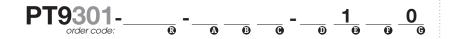
RANGE	Ø .031 in.	Ø .034 in.	Ø .047 in.	Ø . 062 in.			
75	n/a	0.22	0.29	0.37			
100	n/a	0.29	0.39	0.49			
150	n/a	0.44	0.59	0.73			
200	n/a	0.58	0.79	0.98			
250	n/a	0.73	0.98	1.22			
300	n/a	0.88	1.18	1.47			
350	n/a	1.02	1.38	1.71			
400	n/a	1.17	1.57	1.96			
450	n/a	1.31	1.77	n/a			
500	n/a	1.46	1.97	n/a			
550	1.61	1.61	n/a	n/a			



* tolerance = +.005 -.001 [+.13 -.03] ** tolerance = +.005 -.005 [+.13 -.13]

Ordering Information:

Model Number:



Sample Model Number:

PT9301 - 0500 - 111 - 1110

A enclosure/cable tension:

B measuring cable: • cable exit: $\bar{\boldsymbol{0}}$ output signal:

• electrical connection:

500 inches aluminum/18 oz. .034 nylon-coated stainless

front 500 ohm position / DC tachometer velocity

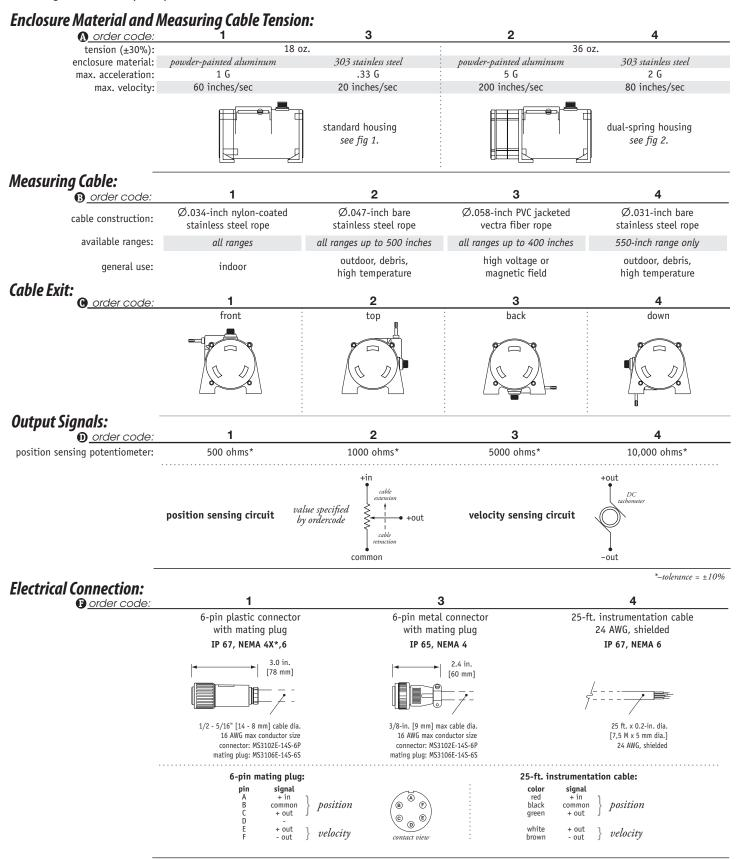
6-pin plastic connector

Full Stroke Range:

® order code:	0075	0100	0150	0200	0250	0300	0350	0400	0450*	0500*	0550*	
full stroke range, min:	75 in.	100 in.	150 in.	200 in.	250 in.	300 in.	350 in.	400 in.	450 in.	500 in.	550 in.	

* – 36 oz. cable tension strongly recommended

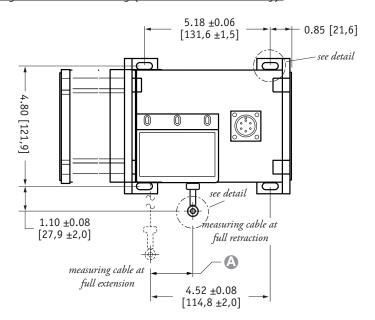
Ordering Information (cont.):

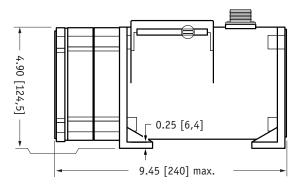


^{* -}applies to stainless steel enclosure only

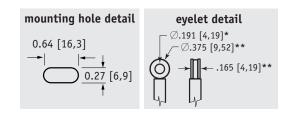


Fig. 2 – Outline Drawing (36 oz. cable tension only)





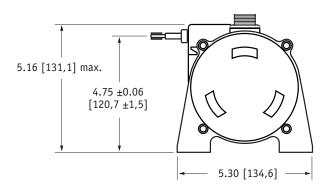
DIMENSIONS ARE IN INCHES [MM] tolerances are 0.03 IN. [0.5 MM] unless otherwise noted.



DIMENSION (INCHES)

MEASURING CABLE

RANGE	\emptyset .031 in.	Ø.034 in.	\emptyset .047 in.	Ø.062 in.
75	n/a	0.22	0.29	0.37
100	n/a	0.29	0.39	0.49
150	n/a	0.44	0.59	0.73
200	n/a	0.58	0.79	0.98
250	n/a	0.73	0.98	1.22
300	n/a	0.88	1.18	1.47
350	n/a	1.02	1.38	1.71
400	n/a	1.17	1.57	1.96
450	n/a	1.31	1.77	n/a
500	n/a	1.46	1.97	n/a
550	1.61	1.61	n/a	n/a



* tolerance = +.005 -.001 [+.13 -.03] ** tolerance = +.005 -.005 [+.13 -.13]

VLS Option - Free Release Protection

The patented Celesco Velocity Limiting System (VLS) is an option for PT9000 Series cable extension transducers that limits cable retraction to a safe 40 to 55 inches per second for the single spring option and 40 to 80 inches per second for the higher tension dual spring option.

The VLS option prevents the measuring cable from ever reaching a damaging velocity during an accidental free release. This option is ideal for mobile applications that require frequent cable disconnection and reconnection. It prevents expensive unscheduled downtime due to accidental cable mishandling or attachment failure.

How To Configure Model Number for VLS Option:

VLS9301 -

creating VLS model number (example)...

1. select PT9301 model

PT9301-0100-111-1110

2. remove "PT" from the model number

PX 9301-0100-111-1110

3. add "VLS"

VLS + 9301-0100-111-1110

4. completed model number!

VLS9301-0100-111-1110

version: 8.0 last updated: June 24, 2014



tel: 800.423.5483 • +1.818.701.2750 • fax: +1.818.701.2799